

Wambo Shire River Improvement Trust

Financial Statements For The Year Ended 30 June 2016

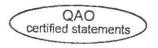
WAMBO SHIRE RIVER IMPROVEMENT TRUST FINANCIAL STATEMENTS For the year ended 30 June 2016

Table of Contents

Description	Page No.
Statement of Comprehensive Income	2
Statement of Financial Position	3
Statement of Changes in Equity	4
Statement of Cash Flows	5
Notes To and Forming Part of the Financial Statements	
Summary of Significant Accounting Policies	6
2. Grants and Other Contributions	8
3. Other Income	8
4. Supplies and Services	8
5. Administration Expenses	8
6. Cash and Cash Equivalents	8
7. Trade and Other Receivables	8
8. Trade and Other Payables	8
Trustee and Key Management Personnel Remuneration	9
10. Relationship Between the Wambo Shire River Improvement Trust and the Western	
Downs Regional Council.	9
11. Financial Instruments	9
Management Certificate	10

WAMBO SHIRE RIVER IMPROVEMENT TRUST STATEMENT OF COMPREHENSIVE INCOME For the year ended 30 June 2016

	Notes	2016 \$	2015 \$		
Income from Continuing Operations					
Grants & Other Contributions Other Income	2 3	416 1,725	416 2,070		
Total Income from Continuing Operations		2,141	2,486		
Expenses from Continuing Operations					
Supplies & Services Administration Expenses	4 5	3,599 1,079	5,270 2,019		
Total Expenses from Continuing Operations		4,678	7,289		
Operating Surplus (Deficit) for the Year		(2,537)	(4,803)		
Total Comprehensive income		(2,537)	(4,803)		



WAMBO SHIRE RIVER IMPROVEMENT TRUST STATEMENT OF FINANCIAL POSITION As at 30 June 2016

	Notes	2016 \$	2015 \$
Current Assets		*	*
Cash and Cash Equivalents Trade and Other Receivables	6 7	58,630 926	60,589 1,199
Total Current Assets		59,556	61,788
Total Assets		59,556	61,788
Current Liabilities			
Trade and Other Payables	8	2,153	1,849
Total Current Liabilities		2,153	1,849
Total Liabilities		2,153	1,849
Net Assets		57,403	59,939
Equity			
Accumulated Surplus		57,403	59,939
Total Equity		57,403	59,939



WAMBO SHIRE RIVER IMPROVEMENT TRUST STATEMENT OF CHANGES IN EQUITY For the year ended 30 June 2016

	Accumulated Surplus \$	Total
Balance as at 1 July 2015	59,939	59,939
Operating Surplus/(Deficit) for the Year	(2,537)	(2,537)
Balance as at 30 June 2016	57,402	57,402
Balance as at 1 July 2014	64,742	64,742
Operating Surplus/(Deficit) for the Year	(4,803)	(4,803)
Balance as at 30 June 2015	59,939	59,939



WAMBO SHIRE RIVER IMPROVEMENT TRUST STATEMENT OF CASH FLOWS For the year ended 30 June 2016

	Notes	2016 \$	2015 \$
Cash flows from operating activities Inflows: Interest Received		1,725	2,070
Outflows: Supplies and services		(3,685)	(4,946)
Net cash provided by (used in) operating activities		(1,959)	(2,876)
Net increase (decrease) in cash and cash equivalents		(1,959)	(2,876)
Cash and cash equivalents at beginning of finacial year		60,589	63,465
Cash and cash equivalents at end of financial year	6	58,630	60,589



1. Summary of Significant Accounting Policies

(a) Statement of Compliance

The financial statements have been prepared in compliance with the *Financial Accountability Act* 2009 and the *Financial and Performance Management Standard* 2009.

These general purpose financial statements are for the period 1 July 2015 to 30 June 2016 and have been prepared on an accrual basis in accordance with Australian Accounting Standards (AASB 1053) - Reduced Disclosure Requirements and Australian Interpretations.

With respect to compliance with Australian Accounting Standards and Interpretations, the Trust has applied those requirements applicable to not-for-profit entities, as the Trust is a not-for-profit public sector entity.

(b) The Reporting Entity

The Trust does not control other entities. The financial statements include the value of all revenue, expenses, assets, liabilities and equity for the Trust as an individual entity.

(c) Underlying Measurement Basis

Except where stated, the historical cost convention is used. All amounts throughout the financial statements are in Australian dollars.

(d) Trustee and Key Management Personnel Remuneration

The trustees and key management personnel were paid meeting fees only. The rate for each personnel and the number of meetings attended can be found in Note 9.

The Trust did not engage any employees, paid or voluntary, during the year ended 30 June 2016.

(e) Taxation

The Trust is exempted from income tax under the Income Tax Assessment Act 1936 and is exempted from other forms of Commonwealth taxation.

Due to its status as a non-profit organisation, and the fact its GST turnover is less than \$150,000, the Trust is not registered for Goods and Services Tax (GST).

(f) Insurance

The Trust currently insures for public liability, products liability, professional indeminity, Councillors & Officers liability and employment practices liability. This insurance cover is currently held with the Queensland Local Government Mutual Liability Pool.

(g) Accounting Estimates and Judgements

The preparation of financial statements necessarily requires the determination and use of certain critical accounting estimates, assumptions, and management judgements that have the potential to cause a material adjustment to the carrying amounts of assets and liabilities within the next financial year. Such estimates, judgements and underlying assumptions are reviewed on an ongoing basis. Revisions to accounting estimates are recognised in the period in which the estimate is revised and in future periods as relevant.

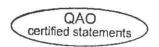
QAO certified statements

(h) New and Revised Accounting Standards

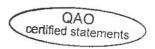
No accounting standards and interpretations that have been issued but are not yet effective have been adopted by the Trust ahead of their effective dates. The Trust will apply these standards and interpretations once they become effective.

(i) Issuance of Financial Statements

The financial statements are authorised for issue by the Chairman and Secretary at the date of the signing of the Management Certificate.



	2016 \$	2015 \$
2. Grants and Other Contributions		
In Kind Assistance Received Total	416 416	416 416
The In Kind Assistance Received came in the form of allowances permitted Secretary and Engineer, but were forgone. See note 9 for further details.	to be received by	the Trust's
3. Other Income		
Bank Interest Total	1,725 1,725	2,070 2,070
4. Supplies and Services		
Audit Expenses Insurance Subscriptions Total	1,400 1,199 1,000 3,599	2,707 1,481 1,082 5,270
5. Administration Expenses		
Allowances - Trust Officers Meeting Fees Accounting Fee Total	416 204 459 1,079	416 345 1,258 2,019
6. Cash and Cash Equivalents		
Deposits held in trust by Western Downs Regional Council (the Council) Total	58,630 58,630	60,589 60,589
Cash and cash equivalents include all cash and cheques receipted at 30 Jur held at call with financial institutions.	ne 2016 as well a	s deposits
7. Trade and Other Receivables		
Prepayments Total	926 926	1,199 1,199
8. Trade and Other Payables		
Expenses Payable Accruals Total	753 1,400 2,153	549 1,300 1,849



9. Trustee and Key Management Personnel Remuneration

The following individuals were involved in the management of the Trust:

Name Position Chairperson

Cr. Greg Olm Deputy Chairperson (Acting Chairperson)

Mr. Graham Parsons Secretary
Mr. Graham Cook Engineer
Cr. Andrew Smith Member

The remuneration for the Chairperson and Members is a per meeting stipend.

Meetings of less than 4 hours duration pay the Chairperson \$108 and Members \$96. Meetings of more than 4 hours duration pay the Chairperson \$215 and Members \$191.

The Secretary and Engineer are paid a yearly allowance of \$208 per annum. Both of the incumbent individuals have elected to forgo this allowance in the current financial year.

During the 2015-16 financial year, one (1) meeting was held on the 22nd October 2015 for a duration of approximately an hour.

10. Relationship Between the Wambo Shire River Improvement Trust and the Western Downs Regional Council.

The Trust receives operational and administrative support from the Western Downs Regional Council in undertaking its functions.

11. Financial Instruments

Recognition

Financial assets and financial liabilities are recognised in the Statement of Financial Position when the Trust becomes party to the contractual provisions of the financial instrument.

Classification

Financial instruments are classified and measured as follows:

- Cash and Cash equivalents held at fair value through profit and loss
- Receivables held at amortised cost
- Payables held at amortised cost

The carrying amounts of trade receivables and payables approximate their fair value.

No financial assets and financial liabilities have been offset and presented on a net basis in the Statement of Financial Position.

The Trust does not enter into, or trade with, such instruments for speculative purposes, nor for hedging. Apart from cash and cash equivalents, the Trust holds no financial assets classified at fair value through profit and loss.



WAMBO SHIRE RIVER IMPROVEMENT TRUST NOTES TO AND FORMING PART OF THE FINANCIAL STATEMENTS For the year ended 30 June 2016

CERTIFICATE OF WAMBO SHIRE RIVER IMPROVEMENT TRUST

These general purpose financial statements have been prepared pursuant to s. 62 (1)(a) of the Financial Accountability Act 2009 (the Act), s. 43 of the Financial and Performance Standard 2009 and other prescribed requirements. In accordance with s. 62(1)(b) of the Act we certify that in our opinion:

a) the prescribed requirements for establishing and keeping the accounts have been complied with in all material respects; and

b) the financial statements have been drawn up to present a true and fair view, in accordance with prescribed accounting standards, of the transactions of the Wambo Shire River Improvement Trust (the Trust) for the financial year ended 30 June 2016 and of the financial position of the Trust as at the end of that year.

reg Olm

Acting Chairperson

25.07.2016

Musaus Graham Parsons Secretary

25.7-2016

Date

INDEPENDENT AUDITOR'S REPORT

To the Board of Wambo Shire River Improvement Trust

Report on the Financial Report

I have audited the accompanying financial report of Wambo Shire River Improvement Trust, which comprises the statement of financial position as at 30 June 2016, the statement of comprehensive income, statement of changes in equity and statement of cash flows for the year then ended, notes comprising a summary of significant accounting policies and other explanatory information, and certificates given by the Chairperson and Secretary.

The Board's Responsibility for the Financial Report

The Board is responsible for the preparation of the financial report that gives a true and fair view in accordance with prescribed accounting requirements identified in the *Financial Accountability Act 2009* and the *Financial and Performance Management Standard 2009*, including compliance with Australian Accounting Standards – Reduced Disclosure Requirements. The Board's responsibility also includes such internal control as the Board determines is necessary to enable the preparation of the financial report that gives a true and fair view and is free from material misstatement, whether due to fraud or error.

Auditor's Responsibility

My responsibility is to express an opinion on the financial report based on the audit. The audit was conducted in accordance with the *Auditor-General of Queensland Auditing Standards*, which incorporate the Australian Auditing Standards. Those standards require compliance with relevant ethical requirements relating to audit engagements and that the audit is planned and performed to obtain reasonable assurance about whether the financial report is free from material misstatement.

An audit involves performing procedures to obtain audit evidence about the amounts and disclosures in the financial report. The procedures selected depend on the auditor's judgement, including the assessment of the risks of material misstatement of the financial report, whether due to fraud or error. In making those risk assessments, the auditor considers internal control relevant to the entity's preparation of the financial report that gives a true and fair view in order to design audit procedures that are appropriate in the circumstances, but not for the purpose of expressing an opinion on the effectiveness of the entity's internal control, other than in expressing an opinion on compliance with prescribed requirements. An audit also includes evaluating the appropriateness of accounting policies used and the reasonableness of accounting estimates made by the Board, as well as evaluating the overall presentation of the financial report including any mandatory financial reporting requirements approved by the Treasurer for application in Queensland.

I believe that the audit evidence obtained is sufficient and appropriate to provide a basis for my audit opinion.

Independence

The Auditor-General Act 2009 promotes the independence of the Auditor-General and all authorised auditors. The Auditor-General is the auditor of all Queensland public sector entities and can be removed only by Parliament.

The Auditor-General may conduct an audit in any way considered appropriate and is not subject to direction by any person about the way in which audit powers are to be exercised. The Auditor-General has for the purposes of conducting an audit, access to all documents and property and can report to Parliament matters which in the Auditor-General's opinion are significant.

Opinion

In accordance with s.40 of the Auditor-General Act 2009 -

- (a) I have received all the information and explanations which I have required; and
- (b) in my opinion -
 - (i) the prescribed requirements in relation to the establishment and keeping of accounts have been complied with in all material respects; and
 - (ii) the financial report presents a true and fair view, in accordance with the prescribed accounting standards – Reduced Disclosure Requirements, of the transactions of the Wambo Shire River Improvement Trust for the financial year 1 July 2015 to 30 June 2016 and of the financial position as at the end of that year.

J. J.

N GEORGE CPA (as Delegate of the Auditor-General of Queensland) AUG 2016

Queensland Audit Office Brisbane